

FTC Generation Fund

Monthly Report 05 2025

www.ftc-capital.com

NAVs and performances ¹	NAV	Month	YTD	1 Year	5 Years	s. Inception ²
FTC Generation Fund EUR-I	1105.70	1.14%	-1.05%	-0.63%	n.v.	10.57%
FTC Generation Fund USD-I	1150.97	1.04%	-1.11%	-0.04%	n.v.	15.10%
FTC Generation Fund EUR-R	1096.93	1.11%	-1.18%	-0.91%	n.v.	9.69%

Risk and Return ¹	EUR-I	USD-I	EUR-R
Annualised Return	3.53%	4.68%	3.26%
Annualised Volatility	4.67%	4.65%	4.68%
Modified Sharpe Ratio	0.76	1.01	0.70
Maximum Drawdown	-4.04%	-3 64%	-4 18%

Returns in %3	Jan	Feb	Mar	Apr	May	Jun	Jul	Aug	Sep	Oct	Nov	Dec	YTD
2022	0.25	0.89	4.34	0.62	-1.59	-1.14	1.21	1.50	0.63	-0.29	-1.81	-1.41	3.08
2023	1.13	-0.48	-1.22	1.18	1.36	-1.17	0.29	0.84	0.74	-0.42	-0.15	0.82	2.89
2024	1.20	1.79	3.06	0.84	-0.25	0.09	-0.39	-1.98	1.18	-0.09	1.51	0.15	7.23
2025	1.47	-0.49	-1.63	-1.78	1.14								-1.05

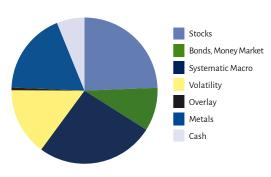
Market commentary: Together with a tax cut package that has only been approved by the US House of Representatives so far, the US President's continuing zigzag course on trade policy is likely to have been the reason for another month of strong swings on the international stock markets.

The leading stock indices were dominated by winning days though. The S&P 500 gained a good six percent, the DAX almost seven percent. All other important leading indices also landed in the profit zone at month end - with the Paris CAC, which climbed by just two percent, bringing up the rear. Bond indices, on the other hand, fell. Mayor investment grade benchmarks corrected by less than one percent (based on euro currency). The weakness of the US dollar continued at a very slow pace. The current dollar index closed wafer-thin below the previous month's level. The euro rose by 0.2% against the dollar on the spot market. The gold rally took a break in May - an ounce was recently trading 0.2% lower on the spot market than at the end of April. The fund benefited in particular from the recovery on the stock markets.

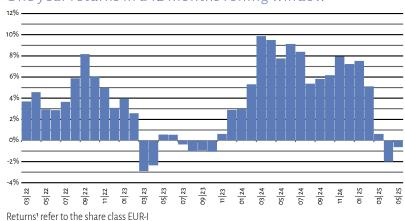
Performance since inception(%)



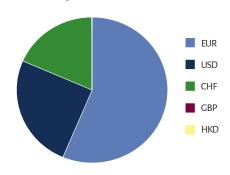
Asset allocation at month end



One year returns in a 12 months rolling window



Currency allocation



Returns refer to the share class EOR-

¹ based on monthly data; Information on performance relates to the past. Past performance is not a reliable indicator of future results. Please also refer to the risk warnings on page 2. 2 Inception of the share classes: EUR-I and USD-I: 20.4.2021, EUR-R: 15.6.2021.

 $^{3\,}Returns\,of\,the\,share\,class\,EUR\text{-}l.\,Returns\,prior\,to\,January\,2022\,were\,generated\,during\,the\,seed\,phase\,of\,the\,fund\,and\,are\,not\,representative\,of\,the\,current\,investment\,strategy.$



FTC Generation Fund

Fund Facts

ftc-capital.com

Investment strategy and characteristics

The FTC Generation Fund is intended for investors with a long-term, possibly intergenerational, investment horizon who wish to preserve wealth and expect positive returns with low to moderate volatility. The aim is to achieve a superior long-term risk/return ratio compared to conventional equity and bond portfolios. The fund is actively managed and does not follow a benchmark. It applies both quantitative, systematic trading strategies with low or negative correlation to traditional trading styles and a fundamental-discretionary global macro approach for additional diversification. In combination, the aim is to generate profits in as many market environments as possible. However, even a broadly diversified investment approach is no reliable protection against temporary losses.

FTC Generation Fund is a flexible mixed fund and can invest worldwide in all liquid asset classes such as equities, bonds, currencies and commodities—in particular also directly and indirectly in physical gold. Eligible instruments are term deposits, bonds, certificates, stocks, investment funds (UCITS, AIFs, ETFs), ETCs and derivatives (e.g. futures, options, swaps). The asset allocation depends, amongst other variables, on the manager's assessment of the market environment and may differ significantly over time. In addition, the fund may apply leverage by use of loans or derivatives.

Legal Information and risk warnings

Marketing communication. Information on performance relates to the past. Past performance is not a reliable indicator of future results. Performance may rise or fall as a result of currency fluctuations. Performance figures are based on monthly data and take into account all fees in the fund but do not take into account any individual transaction-related or ongoing performance-reducing costs (e.g. account and custody account fees). Please read the fund prospectus and the key information document before making an investment decision. Reference is made to the material risks mentioned in the key information document and the prospectus; comprehensive risk information is provided in the prospectus. The prospectus and key information document are available free of charge in German at www.ftc-capital.com.

Neither the FTC Generation Fund (AIF) nor LLB Fund Services AG (AIFM) are subject to supervision by an Austrian authority. The prospectus and the key information document pursuant to Regulation (EU) No. 1286/2014 have not been reviewed by any Austrian authority and no Austrian authority assumes any liability for the accuracy or completeness of these documents.

The FTC Generation Fund is subject to the supervision of the Liechtenstein Financial Market Authority (FMA).

The FTC GENERATION FUND may only be distributed as follows: Austria: professional clients and qualified private investors pursuant to § 2 (1) Z. 42 AIFMG; Germany: professional clients and semi-professional clients; Liechtenstein: both retail clients and professional clients; Information on this page is therefore not directed at persons who do not meet those requirements. The AIFM is entitled to discontinue the distribution of the fund or individual unit classes.

Data source: FTC Database.

Editor: FTC Capital GmbH, Seidlgasse 36/3, A-1030 Vienna, Austria. A complete imprint is available at ftc-capital.com

Investment Information

Share Classes	ISIN	BB Ticker
EUR-I	Llo583477273	FTCGEUI LE
USD-I	Ll0598650872	FTCGUSI LE
EUR-R	Ll0583490342	FTCGEUR LE

Valuation Dates: Tuesday, month end*

Distributions: None (accumulating)

Structure

Domicile: Liechtenstein

Legal structure: Alternative Investment Fund (AIF)

Investm. company: LLB Fund Services AG (LI)
AIFM: LLB Fund Services AG (LI)

Custodian: LLB AG (LI)
Depositary: LLB AG (LI)

Städtle 44, FL-9490 Vaduz

Portfolio manager: FTC Capital GmbH

Auditor: PricewaterhouseCoopers AG (CH)

Date of Inception: January 21, 2021

Superv. Authority: Financial Market Authority

Liechtenstein (FMA); www.fma-li.li

Trading information

The cut-off time for subscriptions and redemptions is on Monday and on the second-last Liechtenstein banking day of the month, in each case at 4 p.m. (CET) at the depositary. Orders received late will be executed after the next following acceptance deadline. The value date for issue and redemption is three bank business days after the valuation date.

Minimum investment (initial/following)

EUR-I	EUR	100,000/10,000
USD-I	USD	100,000/10,000
EUR-R	EUR	10,000/1,000

Risik indicator according to the PRIIP:

1 2	3	4	5	6	7
-----	---	---	---	---	---

Sales and distribution:

FTC Capital GmbH Seidlgasse 36/3 1030 Wien www.ftc-capital.com sales@ftc.at +431 585 61 69-0

^{*}For December 31 issues and redemptions are omitted. This valuation date is decisive for the fund's annual report.